

#### FEATURES

- Salon electronic sofa.
- Spacious galley with concealed components (microwave, coffeemaker, stove and sink).
- TV/VCR/radio combo in master stateroom.

### SEA RAY YACHTS 2003

#### 550 SUNDANCER®

Overall length w/std. swim platform	57' 8"	17.58 m
Overall length w/opt. swim platform	59' 4"	18.08 m
Beam	15' 11"	4.85 m
Draft (Inboards)	46"	116.8 cm
Dry weight	39,000 lbs	17,690 kg
Fuel capacity	600 gal	2,271 L
Water capacity	150 gal	567.8 L
Holding tank	68 gal	257.4 L
Dead rise	17°	17°



# ) Sundancer®

2003

#### Features and Standard Equipment

## HULL & DECK FEATURES Bottom Paint

Bow Rail, 316 Stainless Steel w/Welded Stanchions,

Intermediate Rails & Life Lines Cleats, Stainless Steel Bollard-Style (8)

Deck Fill Plates, Stainless Steel

Deck Rails, 316 Stainless Steel Gel-Coat, Arctic White

Graphics, Striping

Handrails, 316 Stainless Steel Hatch, Deck Vent - Translucent

w/Locks & Sky Screen Cover (20x20)

Lights, Navigation Portlights, Stainless Steel (4 Fixed, 6 Opening)

Resin, High-Performance Vinylester Rub Rail, Heavy-Duty PVC w/Stainless Steel Insert Skylight, Circular - Salon

Skylight, Flush-Mount w/Retractable Sunshade - Salon Storage, Transom Wall - Fenders & Gear Swim Platform, Extended w/Concealed Stainless Steel

Ladder & Grab Handle Vent System, Engine Room - Integral

Windshield, Tempered/Tinted Curved Glass

w/Stainless Steel Frame, Electric Front Vent & Stainless Steel Supports

Windshield Washer System

Windshield Wipers

#### Canvas (Sunbrella®):

Canvas Storage Bag

Front Curtains

Hardtop Enclosure Side Curtains

Windshield Shades

#### Windlass System:

Anchor, Galvanized Anchor Chain Storage w/Hatch

Anchor Chute, Stainless Steel

Anchor Washdown Spigot w/Hose Windlass, Chain w/Foot Switches

### Certifications:

Meets Applicable USCG & ABYC Standards NMMA Yacht Certification

## COCKPIT FEATURES Beverage Holders, Stainless Steel

Carpet Liner, Snap-In

Cockpit, Self-Bailing Fiberglass w/Gas-Assisted Engine Room Service Hatch &

Pivoting Stainless Steel Engine Room Ladder

Door, Cabin Entry (Sliding & Lockable) - Acrylic Door, Transom

Handrails, 316 Stainless Steel

Hardtop, Fiberglass w/Stainless Steel Grab Rails & Overhead Lighting w/Electronic Dimmer

Icemaker, 120V

Lighting, Indirect w/Multiple-Way Switching Capability Outlet, 12V Accessory Outlet, 120V GFI Protected Outlet, Cable TV

Refrigerator, Dual-Voltage - 120V/12V

Seating, Companion Bench - Euro-Styled

Seating, Helm - Custom Euro-Style w/Flip-Up Thigh-Rise Bolster, Armrests & Heavy-Duty Pedestal w/Slide, Swivel & Pneumatic Vertical Adjustment

Seating, U-Shaped

w/Electrically Actuated Retractable Sun Pad - Aft

Ship's Bell

Steps, Molded Deck Access w/Storage Below

Stereo, 12V AM/FM Single CD w/6-Disc CD Changer, Amplifier, Subwoofer, Speakers (4) & Digital Cockpit

Remote Controls (2) (Clarion®)

Storage, Side Panels - Port & Starboard Table, Cockpit - Hi-Lo Fiberglass w/Dedicated Storage Wet Bar w/Sink, Cooler, Removable Trash Receptacle &

Storage - Port

## CABIN FEATURES Carbon Monoxide Monitors

Carpet, Deep-Pile Stain-Resistant w/Padding

Carpet Runners, Interior (Sunbrella®)

Countertops, Granite-Colored (Solid Surface)

Curtains, Custom - Throughout

Handrails, Elliptical Stainless Steel Lighting, 120V Halogen

Lighting, 120V Indirect
Lighting, 120V w/Dimmer Switch

Lighting, 24V Halogen

Outlets, 120V GFI Protected

Outlets, Phone

Pillows, Accent

Polished Chrome Outlet & Switch Plates

Storage, In-Floor

Vacuum System, Central - Dual Inlet (Beam®) Wood Interior Package, Cherry or Clear Maple

Salon:

Entertainment Center

Stereo, 120V w/Jewel Cube\* Speakers (2),
 LS Bass Module & Remotes (Bose\* Lifestyle 35) w/DVD

- Storage, Cabinet - CD -TV, 42" Plasma Screen w/Remote, Coax Outlet &

Gain Control Panel VCR w/Remote

Seating, Sofa w/Electrically Operated Slide-Out Bed

(Ultraleather HP™)

Shades, Fabric Day/Night w/Drape Trim Storage, Gunwale Cabinets - Upper

Storage, In-Floor

Storage, Under Sofa - Forward Table, Dining/Cocktail - High-Gloss Wood w/Bar Stools

Coffeemaker, 120V (Spacemaker™) Countertop, Custom-Molded Fiberglass w/Solid Surface Cutting Board & Sink

w/Single-Lever Grohe® Faucet

Microwave/Convection Oven, 120V

Outlet, 12V Accessory

Power Vent, 24V Refrigerator, 120V Under-Counter (Waeco\*)

Refrigerator/Freezer w/Icemaker, 120V - Upright (General Electric®)

Storage, Cabinets - Upper & Lower Storage, Drawers w/Cutlery Insert

Storage, Glass & Dish

Storage, In-Floor

Storage, Wine Rack (Custom - 12 Bottles) Stove, 240V Recessed Three-Burner w/Solid Surface Cover (Kenyon®)

Trash Receptacle w/Chute & Solid Surface Cover

#### Master Stateroom:

Bed, Queen-Size w/Innerspring Mattress, Pillows, Sheets, Coordinated Spread w/Carpeted Storage Below

w/Gas-Assisted Hatch

Door, Privacy w/Mirror Hanging Locker, Full-Length Cedar-Lined

w/Lights & Mirrored Doors (2) - Starboard

Speakers (2) w/Subwoofer Base Module (Bose Acoustimass\*) Storage, Gunwale Cabinets

Storage, In-Floor

TV/VCR/Radio Combo, 13" - 120V w/Remote & Coax Outlet Vanity w/Solid Surface Countertop, Beveled Mirrors, Drawers & Storage Cabinet

#### Master Stateroom Head/Shower:

Bath Accessories, Chrome & Gold

Door, Privacy - Access From Master Stateroom Flooring, Tile

Handrails, Elliptical Stainless Steel

Head, Large (VacuFlush\*) Power Vent, 24V

Shower w/Seat, Adjustable Shower Wand &

Circular Acrylic Door Storage, Cabinet - Upper

Storage, Medicine Cabinet - Mirrored

Vanity w/Molded Solid Surface Countertop w/Integral Solid Surface Sink, Grohe® Faucet, Drawers & Storage Below

#### Forward Stateroom:

Bed, Queen-Size w/Innerspring Mattress, Pillows, Sheets, Coordinated Spread w/Drawers & Carpeted Storage Below

w/Gas-Assisted Hatch

Hanging Locker, Full-Length Cedar-Lined w/Light Mirrored Rope Locker Bulkhead

Storage, Cabinet w/Drawers - Port TV/VCR/Radio Combo, 13" - 120V w/Remote & Coax Outlet

#### Guest Head:

Bath Accessories, Chrome & Gold

Door, Privacy - Access from Forward Stateroom

Door, Privacy - Access from Salon

Flooring, Tile

Handrails, Elliptical Stainless Steel Head, Large (VacuFlush\*)

Power Vent, 24V Storage, Cabinet w/Beveled Mirrors

Storage, Medicine Cabinet w/Beveled Mirrors

Vanity w/Molded Solid Surface Countertop w/Integral Sink, Grohe® Faucet, Drawers & Storage Below

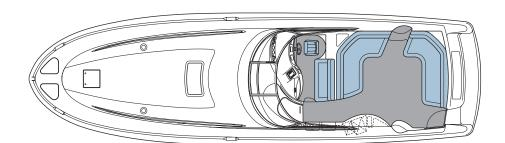
**Guest Shower:** Clothes Hook

Curtain, Shower

Door, Privacy - Access from Forward Stateroom Handrails, Elliptical Stainless Steel

Shower w/Seat, Adjustable Grohe® Shower Wand & Circular Acrylic Door

NOTE: Boats which are ordered with 220V/50 Cycle Electrical Systems will be installed with the appropriate appliances in the corresponding voltage.



#### TECHNICAL

#### Control Station:

Alarms, High-Water - Bilge Bow Thruster, 24V

Compass

Emergency Engine Stop

Emergency Start System - Engines Horn, Air - 24V w/Accumulator Tank

Instrumentation

- Fuel (3)

- Multigauge (4-in-1) (2)

Gear Temperature (2)Oil Pressure (2)

• Voltmeters (2)

• Water Temperature (2)
- Tachometers w/LCD Hourmeters (2)

Panel, Switch (Backlit) - High-Gloss Burl

Panels, Instrument - High-Gloss Burl Shift & Throttle Controls, Dual Hydraulic

Spotlight w/Dual Halogen Bulbs - Remote-Controlled (ACR®)

Steering, Hydraulic - Power-Assisted

Steering, Tilt Wheel

Steering Wheel, Wood-Accent

Switches, Illuminated Weatherproof Rockers & Electronic Dimmer Control

Systems Monitor, Digital LCD - for Engine Diagnostics & Pump Monitoring

#### Electronics:

Electronics Circuit w/Large Ground Plate, 50 Amp/12V Raymarine Tridata ST-60

(Depth Finder, Speed/Sumlog, Water Temperature)

Telephone/Intercom System w/Antenna VHF Radio (Raymarine 230) w/Remote Speaker &

8' Fiberglass Antenna

#### Electrical Systems:

Batteries, 8-D w/Boxes (4) & Group 27 For Genset (1) Battery Charger/Converter, 120V/10 Amp/12V

Battery Charger/Converter, 240V/50 Amp/24V

Battery Charger Overcurrent Protection

Battery Equalizer, 50 Amp (2)
Battery Solenoid Switches, 12V (2), 24V (2)
Cablemaster w/120V/50 Amp/60 Cycle Shore Power,

50' Cord & Remote (Glendinning)

Inlet, Cable Television w/Cord Panel, Circuit Breaker - Remote

Panel, DC Main Breaker

Panel, Main Distribution - AC

Panel, Main Distribution - DC

Shore Power, Cablemaster (Glendinning) 50 Amp/240V/60 Cycle w/50' Cord & Wireless Remote Transformers, Shore Power Isolation

50 Amp/120V/60 Cycle

Wiring, Color-Coded w/Chafe Protection

#### Generator:

Remote Start w/Muffler, Freshwater Cooling, Fuel Filter, Seacock & Seawater Strainer

15.0 kW Diesel w/Sound Shield

(Generator manufacturer and size may vary due to product availability.)

#### Air Conditioning/Heating (Cabin):

Zone-Controlled Reverse-Cycle Split System, 240V (Compressor Units in Engine Room, Air Handlers in

(30,000 BTU)

Custom Integral Vent System

#### Air Conditioning/Heating (Cockpit):

Cablemaster w/120V/50 Amp/60 Cycle Shore Power, 50' Cord & Remote (Glendinning)

Reverse-Cycle Split System

(Compressor Units in Engine Room,

Air Handlers in Cockpit)

(32,000 BTU)

#### **Engine Room:**

Bilge Pumps, 24V Automatic (1 Aft, 1 Fwd)

Bilge Pumps, 24V Automatic High-Water (1 Bilge, 1 Fwd Cabin)

Blowers, 24V Bilge (2)

Engine Drip Sumps Exhaust, Power Pac/Lift System Mufflers

Fire Extinguishers

Fire Suppression System - Automatic w/Diesel Shutdown, Override & Manual Pull

Flooring, Fiberglass Diamond Plate Freshwater Cooling

Gel-Coated Engine Room, White

Insulation, Engine Room - 2" w/Vinyl Barrier Ladder, Stainless Steel - Removable

Oil Changer System - Engines, Transmissions & Generator Synchronizer, Engines

#### Fuel System:

Crossover Fuel System Fuel Filters (3) (Racor\*)

(2) 75-1000MAX (Dual) for Engines

(1) 500MA for Generator Fuel Lines, USCG - Type A-1

Fuel Tanks, Aluminum w/Electric Sending Units (2)

#### Water System:

Freshwater Hose & Spigot - Engine Room Freshwater Washdown & Dockside Inlet

w/Cockpit Shower - Hot & Cold Pressure Water System w/Dual 24V Pumps

Water Heater, 240V (20-Gallon) Water Manifold System Water Tank (150-Gallon)

#### Waste Systems:

Cabin Sump Pump, 24V - Shower/Air Conditioning

Condensate

Central Drain System Head System (VacuFlush\*)

Holding Tank Level Indicators - MDP & Heads

Holding Tank w/Dockside Pump-Out (68-Gallon)

Macerator w/Seacock Interlock System

#### **Underwater Gear:**

Bonding System w/Large Zinc Hull Plate Propeller Shafts, 2 1/2" Stainless Steel (2) - Aquamet 22 Propellers, Nibral 4-Blade Cup

Rudders, Manganese-Bronze w/Stainless Steel Posts Seacocks On All Underwater Fittings

Seawater Strainers

Shaft Logs, Dripless w/Extra Seal Carrier Kit

Struts, Manganese-Bronze

Trim Tabs, 24V Hydraulic Transom-Mounted, Heavy-Duty,

Dual Rams w/Pump

#### STANDARD PROPULSION

T-Cummins® QSM-11 Diesel Inboards (T-616 hp - 459 kW)

#### Options/Accessories

#### OPTIONAL PROPULSION

#### Twin Diesel Inboards:

T-MAN 2848LE4 V8 (T-765 hp - 571 kW)

#### GENERATOR OPTION

220V/50 Cycle (Int'l) 12.0 kW Diesel w/Sound Shield

(Generator manufacturer and size may vary due to product availability.)

#### RAYMARINE ELECTRONICS OPTIONS

Autopilot (Raypilot ST-7001+) Radar, RL80C Plus w/Open Array

#### INDIVIDUAL OPTIONS

Canvas, Black (in lieu of Std. Colors) Canvas, EZ2CY Enclosure (Front & Side Curtains)

Carpet Upgrade (Fabrica) Countertops, Solid Surface - Galley

DSS Satellite TV System

Flooring, Granite - Galley Flooring, Teak - Cockpit

Flooring, Wood - Galley

Propellers, Spare w/Holders (Pair) Sea Ray\* Navigator, 12.1" PC Chartplotter

w/Sunlight Viewable Touch Screen LCD

Sun Pad, Forward Deck - Recessed

Swim Platform, Hydraulic Marine Lift

w/Remote & Manual Pump

Telephone, Satellite Transformer, Shore Power Isolation Boost -

50 Amp/240V/60 Cycle TV, LCD Flat Screen w/DVD - Master Stateroom

Washer/Dryer Combo, 120V (in lieu of Waeco® Refrigerator)

## Water Filtration System (for Galley & Icemakers)

DELIVERY OPTIONS

Compass Calibration Export Package (Int'l) (Available By Special Request)

Marine Insurance (Int'l) (Available By Special Request) Shipside Water Delivery To Restricted Ports (Florida Only)

Includes Shipping Cradle, Winterization, Packing & Shrink

Wrap (Safety Package Must Be Selected When Ordering

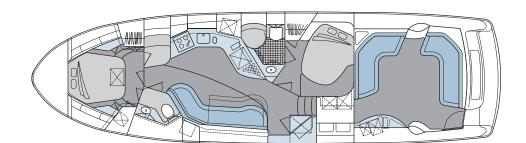
This Option) Water Delivery - Includes Fuel & Safety Package

www.searay.com



For a virtual reality tour of this boat visit

NOTE: Boats which are ordered with 220V/50 Cycle Electrical Systems will be installed with the appropriate appliances in the corresponding voltage.



# 550 Sundancer

2003



At the helm station, a custom swivel captain's seat overlooks the burl control panel with custom backlit instrumentation and a wood-accent tilt steering wheel.



In the salon, an entertainment center with stereo, VCR with remote control and a television with 42" flat plasma screen issues an invitation to relax.




The starboard galley is fully equipped with a refrigerator/freezer with icemaker, recessed three-burner stove and microwave/convection oven, as well as a wealth of storage drawers and cabinets.

The 550 Sundancer represents the latest in timeless elegance from Sea Ray, inventors and perfecters of the world-famous Sundancer mid-cabin design, and she carries herself with the air of luxury and seaworthiness that is inherent in every Sea Ray yacht.



The master stateroom features a queen-size bed with innerspring mattress for ultimate comfort, a full-length hanging locker with mirrored doors, and an entertainment center with color TV/VCR/radio combo.



The private master head has a luxurious ceramic tile floor, a vanity with solid surface countertop and sink with Grohe® faucet, a medicine cabinet with mirror, a circular shower with seat and adjustable shower wand, and a VacuFlush® toilet.



The forward guest stateroom is furnished with a queen-size island bed, underneath which are drawers to stow large, bulky items; a hanging locker; and a color TV/VCR/radio combo.

Sea Ray Boats, Inc., 2600 Sea Ray Blvd., Knoxville, TN 37914. For information call 1-800-SRBOATS or fax 1-865-213-7878. Internet address: http://www.searay.com

Note: Not all accessories shown in pictures or described herein are standard equipment or even available as options. Options and features are subject to change without notice.

Not all model year boats may contain all the features or meet the specifications described herein. Confirm availability of all accessories and equipment with an authorized

Sea Ray dealer prior to purchase. Printed in the U.S.A. August 2002 © Sea Ray Boats, Inc. MRP#1691456









