190 BOW RIDER/CLOSED BOW





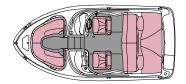
For those who prefer a refined look and added storage space over bow rider seating, Sea Ray proudly offers a closed bow version.

- •High-performance vinylester resin resists moisture intrusion and forms the backbone of our five-year blister warranty.
- •Hull constructed with five-axis mill technology.
- •Vented chine hull design for improved performance.
- •Complete package: matched boat, motor and trailer.

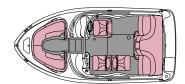
Specifications

Overall length	19'0"	5.79 m
Beam	8'5"	2.57 m
Draft (stern drive down)	35"	88.9 cm
Draft (stern drive up) BR (stern drive up) CB	18" 19"	45.7 cm 48.3 cm
Dry weight	3,000 lbs	1,361 kg
Fuel capacity	38 gal	143.8 L
Dead rise	20°	20°

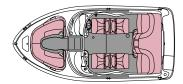




Standard Seating Plan



Optional Seating Plan



Optional Seating Plan

Hull and deck features

Anchor Storage w/Hatch Brass-Threaded Garboard Drain Plug Gel-Coat (Pearl) Gel-Coated Bilge Area Gel-Coated Graphics (Red, Blue, Green) Black & Gold (Tape Only) High-Performance Vinylester Resin Integral Swim Platform w/Concealed Stainless Steel Three-Step Swim Ladder Integral Ventilation Meets Applicable USCG & ABYC Standards Navigation Lights NMMA Certification PVC Rub Rail w/Stainless Steel Insert Removable Stern Light Stainless Steel Bow & Stern Eyes Stainless Steel Hardware Stainless Steel Transom Rail w/Integral Ski Tow Thru-Bolted Stainless Steel Cleats (6)

Cockpit features

12V Clarion® AM/FM Digital Cassette Stereo w/2 Waterproof Speakers & Cockpit Remote Control Beverage Holders (6) Bow Rider Side Storage Built-In Insulated Ice Chest (At Dash) Chrome Sport Steering Wheel Cockpit Upper & Lower Side Panel Storage Color-Coordinated Grab Handles Custom Soft-Touch Dash Injection-Molded Back-to-Back Seat Shells Injection-Molded Ski Hatch Insulated Engine Compartment Integral Armrest Integral Fiberglass Floor System Lockable Soft-Touch Glove Box Marine-Grade Carpet (Red, Blue, Green, Tan) Marine-Grade Vinvl (Sand or White w/Accent Welt) Rotocast Bucket Seat Shells

Seating Plan:
Aft Sun Pad w/Gas-Assist Lift
Fiberglass Aft Bench Seat
w/Carpeted Storage Below
Molded Bow Rider Seating
Swivel Bucket Helm Seat w/Slider

Swivel Bucket Passenger Seat

Ski/Kneeboard Storage <u>w/Vinyl Matting</u> & Gas-Assist Lid Under-Deck Storage (Closed Bow Only)

Windshield and canvas

Concealed Convertible Top Storage Custom Three-Piece Tinted Curved Glass Windshield Sunbrella® Convertible Top w/Interlocking Top Extrusion

Technical

12V Receptacle Audible Engine Alarms (Oil & Water) Automatic Bilge Pump Battery Box w/Mount Color-Coded Wiring

Color-Match Painted Tandem-Axle Trailer:
Adjustable Winch Stand
Free-Backing Hydraulic Surge Brakes
(Single Axle)
Non-Skid Rubber Step Pads
Pin Striping
Safety Chains
Sure Lube Bearing Protection
Tongue Jack
Waterproof Lights

Custom Sea Ray® Backlit Instrumentation w/Low-Glare Blue Night Lighting:
Fuel Gauge
Oil Pressure
Speedometer
Tachometer w/Hourmeter
Temperature
Trim Gauge
Voltmeter

Fire Extinguisher Discharge Port
Fuel Tank w/Anti-Siphon Valve &
Electric Sending Unit
Horn
Illuminated Waterproof Electronic
Switch Pad w/ISO Symbols
Power Steering
Power Tilt & Trim
Propeller
Shift & Throttle Lever w/Trim Switch &
Ignition Cutout Switch

Standard engine

Tilt Steering

Electric Bilge Blower

4.3L Alpha I MCM Stern Drive (190 hp - 142 kW)

Options/Accessories

OPTIONAL ENGINES
Gasoline Stern Drives:
4.3L EFI Alpha I MCM
(210 hp - 157 kW)
5.0L Alpha I MCM
(220 hp - 164 kW)
5.0L EFI Alpha I MCM
(240 hp - 179 kW)

Optional Seating Plan:
Adjustable Back-to-Back Lounger Seat
(Port)
Hi-Lo Aft Jump Seats (Forms Sun Pad)
Hinged Motorbox
Swivel Bucket Helm Seat w/Slider

Optional Seating Plan: Adjustable Back-to-Back Lounger Seats (2) Hi-Lo Aft Jump Seats (Forms Sun Pad) Hinged Motorbox

Canvas Package:
Aft Curtain
Canvas Storage Bag
Cockpit Cover
Side Curtains
Tonneau Cover (Bow Rider Only)
Top Boot

Individual Options:

Battery On/Off Switch Bimini Top w/Boot & Vertical Storage Bow Rider Filler Cushions Bucket Seat w/Flip-Up Thigh-Rise Bolster Cockpit Cover/ Tonneau Cover (Bow Rider Only) Compass Finished Fiberglass Liner w/Berber Snap-In Carpet Liner Galvanizing for Trailer Halon System Lowrance® 3500 Depth Finder w/Transducer Remote Oil Filter Single CD Player w/Amplifier Transom Trailer Trim Switch Windshield Wiper (Starboard)

CE Option





Sea Ray Boats, Inc., 2600 Sea Ray Blvd., Knoxville, TN 37914. For information call 1-800-SRBOATS or fax 1-314-213-7878. Note: Not all accessories shown in pictures or described herein are standard equipment or even available as options. Options and features are subject to change without notice. Not all model year boats may contain all the features or meet the specifications described herein. Confirm availability of all accessories and equipment with an authorized Sea Ray dealer prior to purchase. Printed in the U.S.A. July 1999 © Sea Ray Boats, Inc. MRP #1330828