



SPECIFICATIONS

| Overall length Overall length | 29'6" | 8.99 m |
|----------------------------------|-----------|----------|
| w/optional extended | | |
| swim platform | 32' 2" | 9.80 m |
| Beam | 9'8" | 2.95 m |
| Draft | | |
| (sterndrive down) | 40" | 101.6 cm |
| (sterndrive up) | 28" | 71 cm |
| (twin sterndrive down) | 37" | 94.0 cm |
| (twin sterndrive up) | 28" | 71 cm |
| Dry weight | 8,300 lbs | 3,765 kg |
| Fuel capacity | 130 gal | 492.1 L |
| Water capacity | 24 gal | 90.8 L |
| Holding tank | 20 gal | 76 L |
| Dead rise | 21° | 21° |

The specification measurements are approximations and subject to variance.

HIGHLIGHTS

- Mercury Installation Quality Certification standard 2-year limited engine warranty
- Standard SmartCraft® Diagnostics
- SmartCraft VesselView Display available with twin gasoline engine applications
- 12V Sony® AM/FM single CD stereo with amplifier, six speakers, digital cockpit remote control and iPod connector
- Engine hatch with electric lifting system
- Illuminated weatherproof electronic switch pads with ISO symbols
- Spacious cabin w/galley, enclosed head, and convertible V-berth/dinette
- VacuFlush® head system
- · Carbon monoxide monitor standard
- * Limited Lifetime Structural Warranty on hull and deck
- · Standard fiberglass sport spoiler
- Integral swim platform with concealed stainless-steel swim ladder and optional extended swim platform
- · Standard cockpit cover
- Sea Ray Owners Club™ membership





FEATURES AND STANDARD **EQUIPMENT**

HULL & DECK FEATURES

Anchor Chute w/Cleat, Anchor & Rope

Bow & Stern Eyes, Stainless Steel Bow Rail, Stainless Steel w/Stanchions

Cleats, Custom Sea Ray® 10" Thru-Bolted - Stainless Steel (6) Drain Plug, Brass-Threaded

Garboard (2 w/Twin Engines) Gel Coat, Arctic White Graphics, Tapered Boot Stripe Handrail, Stainless Steel - Transom

Hatch, Deck Vent - Translucent w/Locks & Sky Screen Cover (20x20)

Light, Stern - Removable Lights, Navigation - Stainless Steel Portlights, Stainless Steel (1 Opening) Resin, High-Performance Vinylester Rub Rail, PVC w/Stainless-Steel Insert

Ski Tow Eye, Stainless Steel-Flush-Mount

Storage. Anchor w/Stainless-Steel Latch

Storage, Swim Platform w/Fiberglass Hatch

Storage, Transom w/Doors Thru-Hull Fittings, Stainless

Vent System, Engine Compartment -Integral
Windshield, Tempered/Tinted Curved

Glass w/Walk-Thru, Stainless-Steel Hold-Back Latch & Stainless-Steel Supports

Windshield Wiper - Starboard

Canvas (Sunbrella®):

Bimini Top w/Boot w/Stainless-Steel Ball & Socket Hardware & Vertical Storage

Cockpit Cover w/Canvas Storage Bag

Certifications:

Meets Applicable USCG & ABYC Standards

NMMA Certification Mercury Installation Quality Certification

COCKPIT FEATURES

Armrests, Integral Beverage Holders (7), Stainless w/Rubber Insert Carpet Liner, Snap-In Cooler, Carry-On w/Designated

Storage Dash, Čustom Soft-Touch w/Wood-

Grain Accents Door, Cabin Entry (Sliding & Lockable) - Fiberglass w/Integral Steps

Floor Liner, Fiberglass w/Direct Overboard Drainage Glove Box, Helm Grab Handles, Stainless Steel Handrails, Stainless Steel Hatch, Engine Compartment -

Electrically Actuated

Ice Chest, Insulated - Built-In Port Lighting, LED Courtesy Outlet, 12V Accessory Stereo, Sony® 12V AM/FM Single CD, Digital Cockpit Remote Control w/Amplifier, 6

Weatherproof Speakers & iPod Connector Storage, In-Floor w/Gas-Assisted Hatch, Lighting & Diamond Plate

Flooring Vinyl, Marine-Grade w/Mildew & UV

Protection Wet Bar w/Sink, Faucet, Stainless-Steel Handrail, Trash Receptacle & Storage Cabinet w/Bottle Rack

CABIN FEATURES

Carbon Monoxide Monitor Carpet, Deep-Pile BCF - 44-Ounce Lighting, 12V Pillows, Accent

Galley:

Countertop, Molded Fiberglass w/Granite-Colored Gel Coat, Sink & Faucet Handrail, Stainless Steel Outlet, 12V Accessory Refrigerator, Dual-Voltage -120V/12V Storage, Upper & Lower Trash Receptacle - Under Step

Wood Interior Package - Cabinets,

Cognac or Maple

V-Berth:

Below

Filler Cushions Hanging Locker Mirrored Bulkhead Seating, V-Berth w/Storage Below -Converts to Bed Table, Dinette w/Designated Storage

Head:

Handrail, Stainless Steel Head (VacuFlush®)
Head, Enclosed - Full Fiberglass Vanity w/Sink & Faucet w/Pullout Sprayer

TECHNICAL FEATURES

Helm:

Alarm, High-Water - Bilge Alarms, Engine - Oil & Water (Audible)

Compass

Horn Instrument Panel - High-Gloss Burl

SmartCraft® Diagnostics: Instrumentation, Custom Sea Ray SmartCraft w/Low-Glare

Blue Night Lighting & Chrome Bezels (Includes: Tachometer, Speedometer, Fuel Level, Oil Pressure, Trim, Water Temperature)

SmartCraft System Tachometer (Includes: Depth, Engine Alarms/Hour Meter, Fuel Consumption/Usage, Trim Level,

Troll Control)
SmartCraft Digital Throttle & Shift
(DTS) w/Trim Switch & Ignition Cutout Switch

Steering, Power-Assisted Tilt Wheel w/Wood-Grain Accents Switch Pads, Illuminated

Weatherproof Electronic w/ISO Symbols & Dimmer Control Tilt & Trim. Power

Electrical Systems:

Battery Switch, Dual Battery Trays w/Mounts Breaker Panels, Waterproof -Electronic Interface Modules (Helm & Engine Room) Panel, DC Main Breaker Wiring, Color-Coded w/Chafe Protection

Engine Compartment:

Bilge Pump, 12V Automatic High-Water

Bilge Pumps, 12V Automatic (1 Bilge, 1 Cabin, 1 Cockpit) Blowers, 12V Bilge (2) Fire Suppression System -Automatic w/Manual Pull Gel-Coated Engine Compartment

Insulated Engine Compartment Lighting, 12V

Fuel System: Fuel Lines, USCG - Type A-1 Fuel Tank, Aluminum w/Electric Shutoff Valve & Electric Sending

Water System:

Pressure Water System w/12V Pump Shower, Transom Pullout Sprayer Water Tank (24-Gallon)

Waste System:

Head System (VacuFlush®) Holding Tank w/Dockside Pump-Out (20-Gallon) Sump Box w/Pump - Automatic

Underwater Gear:

Trim Tabs, Hydraulic

STANDARD PROPULSION

MerCruiser® 496 Magnum® MPI Bravo III DTS Sterndrive (375 hp - 280 kW)

Propellers, Stainless Steel Oil Filter - Remote

OPTIONS AND ACCESSORIES

OPTIONAL PROPULSION

Twin Gasoline Sterndrives:

MerCruiser T-5.0 MPI Bravo III DTS (T-260 hp - 194 kW) MerCruiser T-350 Magnum MPI Bravo III DTS (T-300 hp - 224 kW) MerCruiser T-350 Magnum MPI SeaCoreBravo III DTS

(T-300 hp - 224 kW) MerCruiser T-MX6.2 MPI Bravo III DTS (T-320 hp - 239 kW)

Twin Diesel Sterndrives: T-YANMAR 6BY220Z Bravo III

(T-220 hp - 162 kw) (SmartCraft® VesselView N/A on Diesel Engine Application)



OPTIONAL PACKAGES

Bimini Canvas Package:

Bimini Canvas Package: Aft Curtain Front Curtain Side Curtains

Canvas Package for Sport Spoiler:

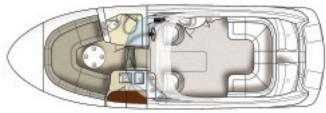
Aft Curtain Front Curtain Side Curtains

SmartCraft® VesselView Display:

(Replaces System Tach - Only Available w/Twin Gasoline Engine Applications)

Applications: Engine Hour Meters, Engine Status, Performance and Fuel, Peak Performance, Boost Pressure (Optional), Troll Control, Cruise Control

- Vessel: Vessel Status, Tank Status, Steering Position, Generator Data and Start/Stop (Availability TBD)
- Environment and Navigation: GPS Interface, Depth and Water Temperature, Depth Alerts, Trip Log Information, Fuel to Waypoint Data, Navigation Data - Active Alarms/Details
- Alarm History/Details



Standard Seating

Bucket (2) - w/Swivels Flip-Up Thigh-Rise Bolsters & Rotocast Shells - Slider on Helm

U-Shaped w/Fiberglass Storage Base & Sun Pad Filler Cushions - Aft

INDIVIDUAL OPTIONS

Air Compressor for Water Toys Air Conditioning/Heating: 120V/60 Cycle* (7,000 BTU)

Battery Charger
Bow Rail, High Profile (In Lieu of
Std. Low Profile)
Carpet Runners, Interior (Sunbrella®)
Carpet, Plush Pile Cockpit

CD Changer, 6-Disc Docking Lights

Exhaust, Selectable, Thru-Hull Single Engine or Twin Engines Flagpole w/Base & American Flag Graphics, Optional Hull Tape Graphics, Two-Tone Gel Coat (Pewter, Blue, Black, Burgundy, or Titanium)

Gray Water System Macerator w/Seacock Interlock System

Microwave, 120V* Refrigerator, Cockpit - 12V (Only Available w/Optional Seating Plan B) Seating:

- Optional Seating Plan A: Bucket (2) w/Swivels, Flip-Up Thigh-Rise Bolsters, & Rotocast Shells - Slider on Helm Seating, Port/Aft Semi-Circular w/Fiberglass Storage Base, Sun Pad, Aft (Gas-Assisted) w/Fiberglass Storage Base
- Optional Seating Plan B: Double Helm w/Flip-Up Thigh-Rise Bolster, & Fiberglass Storage Base, Back-to-Back Lounger Adjustable w/Flip-Up Thigh-Rise Bolster, & Fiberglass Storage Base U-Shaped w/Fiberglass Storage Base & Sun Pad Filler Cushions - Aft Wet Bar w/Sink, Faucet, Cooler, Stainless-Steel Beverage Holders, Stainless-Steel Handrail, Trash Receptacle, & Storage Cabinet w/Bottle Rack Below (Replaces Std. Wet Bar)

Shore Power w/50' Cord, Adapter & Main Distribution Panel, 120V Sirius® Satellite Receiver w/Antenna Ski Mirror

Sport Spoiler, Molded Fiberglass (Seamless) w/Overhead Lighting Spotlight, 5" Remote-Controlled Stereo, Premium Cockpit Sound System, Polk MOMO w/6-Disc CD Changer, Upgraded Component Speakers, Amplifiers, Subwoofer & Transom Stereo Remote

Stereo, Remote Control - Additional Unit on Transom

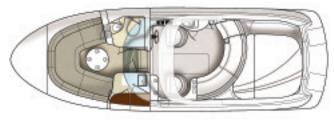
Swim Platform, Extended Transom Speakers, Polk MOMO (Must Order Premium Cockpit Sound System)

VHF Radio w/4' Fiberglass Antenna & Stainless-Steel Ratchet Mount Water Heater w/Exchanger* Windlass, Chain Windlass, Rope/Chain w/Foot

Switches

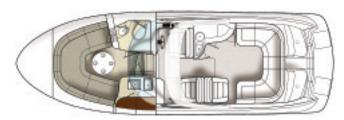
Storage Cradle CE Option

*Shore Power Must Also Be Ordered



Optional Seating Plan A

Seating, Bucket (2) - w/Swivels, Flip-Up Thigh-Rise Bolsters, & Rotocast Shells - Slider on Helm Seating, Port/Aft Semi-Circular w/Fiberglass Storage Base Sun Pad, Aft (Gas-Assisted) w/Fiberglass Storage Base



Optional Seating Plan B

Seating, Double Helm w/Flip-Up Thigh-Rise Bolster, & Fiberglass Storage Base Seating, Back-to-Back Lounger -Adjustable w/Flip-Up Thigh-Rise Bolster, & Fiberglass Storage Base - Port Seating, U-Shaped w/Fiberglass Storage Base & Sun Pad Filler Cushions - Aft Wet Bar w/Sink, Faucet, Cooler, Stainless-Steel Beverage Holders, Stainless-Steel Handrail, Trash Receptacle, & Storage Cabinet w/Bottle Rack Below (Replaces Std. Wet Bar)



This stunning 290 Sun Sport is made with the craftsmanship and integrity only Sea Ray can provide. Powered by a 375 hp 496 Magnum MPI Bravo III DTS Sterndrive, this champion is available in three different cockpit configurations, each with the very latest in designer décor. Nowhere else will you find a beauty this bold.



This commanding helm comes fully equipped with a full array of custom SmartCraft™ instruments including illuminated weatherproof electronic switch pads with ISO symbols and tilt-steering wheel



Luxurious U-shaped seating offers plenty of room to relax in this cockpit floor plan. Filler cushions convert this area into a comfortably spacious sun pad.



Standard integral swim platform features built-in cooler while optional extended swim platform includes concealed, stainless-steel ladder with integrated grab handle.



Gourmet galley includes granite-colored countertop, dual-voltage refrigerator, and cherry wood-tone cabinets.



Enjoy a quiet meal in this luxuriously appointed V-berth dining area.



Designer touches include rich fabrics and tasteful patterns in this V-berth area that converts to a comfortable bed.

Sea Ray Boats, 2600 Sea Ray Blvd., Knoxville, TN 37914. For information fax 1-636-326-3282. Internet address: http://www.searay.com

Note: Not all accessories shown in pictures or described herein are standard equipment or even available as options. Options and features are subject to change without notice. Not all model year boats may contain all the features or meet the specifications described herein. Confirm availability of all accessories and equipment with an authorized Sea Ray dealer prior to purchase. Printed in the U.S.A. August 2008 ©Sea Ray Boats.

082208











